

Citrix Partner Badges

Quick Reference Guide

Version 1.3 June 2018

Welcome

At Citrix, our partners are a critical and highly valued part of our business. Together, we solve our customers' problems, helping them seize big opportunities through our technology.

The Citrix Partner badges are logos that our partners use to communicate their relationship with Citrix. There are many variations of badges indicating partner type, technical specialization, and level of expertise.

This quick reference guide provides a visual overview of the Citrix Partner badge suite, as well as basic usage guidelines and application examples.

For specific questions about how to use Citrix Partner badges, email brand@citrix.com.

Contents

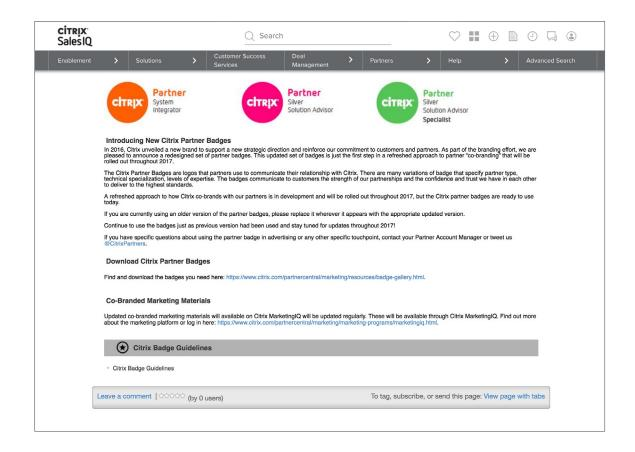
Where to find badges	2
Citrix Partner and Citrix Ready badges	5
Citrix Partner base suite	
Citrix Partner Specialist suite	7
Citrix Partner Solution Advisor suite	
Citrix Partner system map	
Clear space	
Sizing	11
Color	
Contrast	
Incorrect usage	14
Application examples	
Product	
Marketing communications	17
Trade show	
Citrix Partner locator page	19
Partner website	

Where to find badges

Citrix Partner badges are available on the Sales IQ website at inside.citrix.com/ partnerbrandkit.

If you're using an older version of a Citrix Partner badge with the Netto font (prior to June 2018), please replace it with an updated version.

We are working on a number of marketing resources and tools for co-branding with Citrix. These materials will be added to Sales IQ as they become available.



Citrix Partner and Citrix Ready badges

Citrix Partner badges

Citrix partners resell Citrix products and provide associated support and professional services, such as consulting, design, and implementation. They even provide services directly to customers through Citrix's platform.

Citrix Partner badges are available in multiple variations, as shown on the following pages.

Citrix Ready badge

The Citrix Ready program showcases verified products that are trusted to enhance Citrix solutions for mobility, virtualization, networking, and cloud platforms. The Citrix Ready designation is awarded to third-party partners that have successfully met test criteria set by Citrix, and gives customers added confidence in the compatibility of the joint solution offering.

The Citrix Ready badge is only available in the base version.



This is applied to an organization



This is applied to a product

Citrix Partner base suite

The suite includes 11 base versions. Each base version is available in multiple color variations to accommodate different contexts.























Citrix Partner Specialist suite

Citrix Partner Specialist badges are available in three specializations: mobility, networking, and virtualization.



















Citrix Partner Solution Advisor suite

The Citrix Partner Solution Advisor badge is available in the gold, silver, and platinum specializations, as well as with the "Specialist" designation for each version.





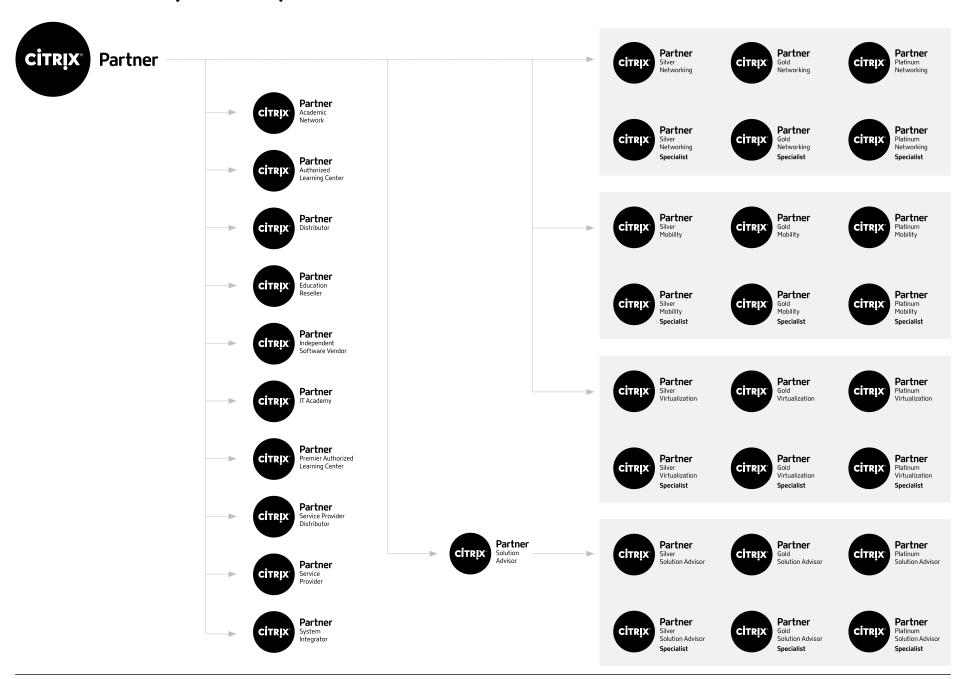








Citrix Partner system map



Clear space

Clear space for the badges should be the distance of two Xs on all sides of each logo lockup. (The X is the last letter in the Citrix logo.)

To ensure clarity, keep the area around the program identity uncluttered. No graphic elements, text, or images (unless the badge is superimposed on an image) should intrude into the designated clear space area.



Sizing

As a general rule, the minimum size of a badge is .5 inches (13 mm) high for print, and 90 pixels high for digital. (The width will vary depending on the badge version.)

All badges used in the same layout should be equal height.

Badges should never exceed the optical size of the partner's logo.



Color

The Citrix Partner and Citrix Ready badges are available in each of the approved Citrix brand colors.

Using multiple badge colors within a single layout should be avoided.

























Contrast

The badges are available in all of our approved brand colors and the light colors are also available with white modifier text. Badge color versions should be chosen for optimal contrast with the background or environment they will be used in.









Incorrect usage



Do not alter the color configuration of the supplied badges.



Do not alter the typeface configuration of the supplied badges.



Do not create unauthorized versions of the badges.



Do not alter the alignment of the supplied badges.



Do not alter the arrangement of the supplied badges.



Ensure that there is sufficient contrast between the badge and the background it is placed on.

Incorrect usage



Do not remove any elements of the badges.



Do not use multiple badge colors in the same layout.



Do not change the badges to use unauthorized colors or colors not within the Citrix palette.

Application examples Product



Marketing communications

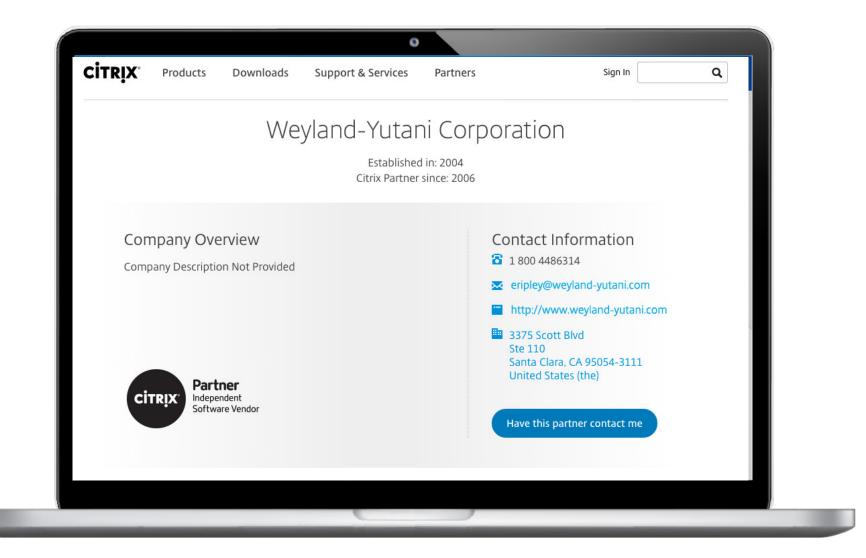


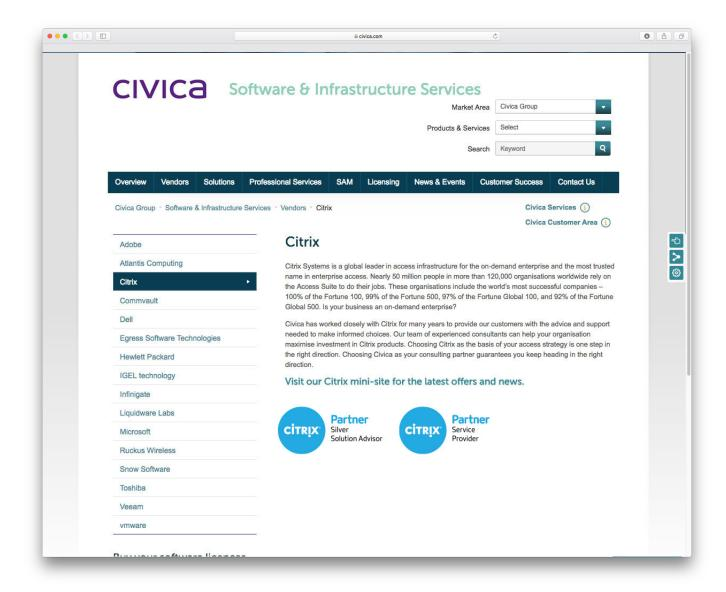



Trade show

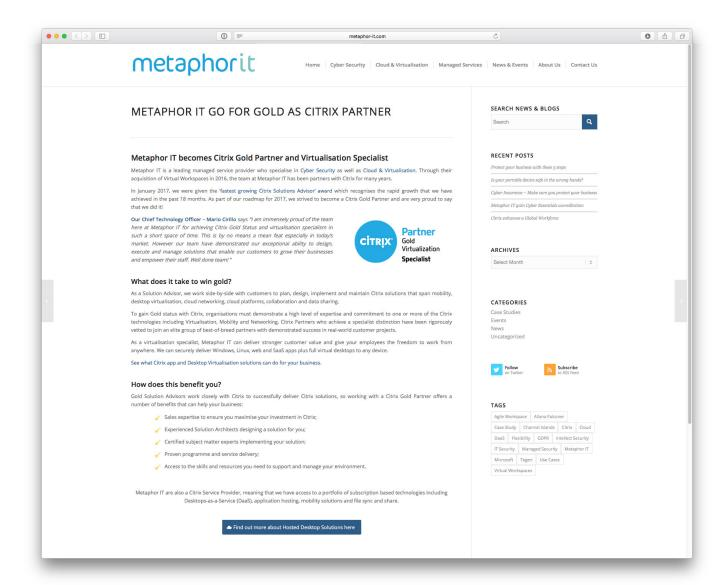



Citrix Partner locator page











Contact us

